Be an AYSO Volunteer

Step 1 of volunteer application

You need to be a primary or additional account holder (user) on your family's account.

- This can be done when creating the account or added later (My Account screen, Edit Account info)
- If you're being added as an additional account holder, you'll receive an email inviting you to the account. You'll then be prompted to create your own Username and Password.

Step 2 of volunteer application

- Click on the Volunteer tab on the My Account menu.
- Click Find Volunteer Roles. If you don't see any roles, click on the Show More button. This will allow to choose a program followed by available volunteer roles.
- Select your role and fill out the required forms.



Completing these two steps will generate an E-invite from Sterling Volunteers or Verified Volunteers with a link to begin the screening process. The E-invite will be from "The Advocates", a customer care team.

Click on "Order Background Check" and fill in the information, then Continue. This will verify that you are a registered AYSO volunteer.

Step 1 of screening process

- Create a login.
- Enter profile information. Continue.

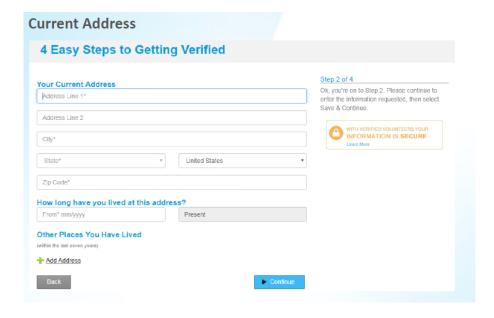
Verified Volunteer Verification Process



Step 2 of screening

Fill in address information. Continue

process



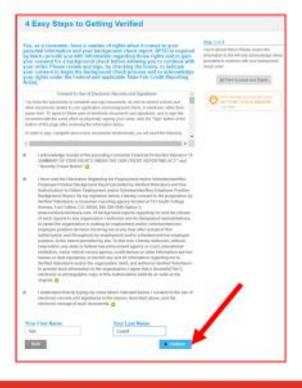
Step 3 of screening process

• Review and check the consent form giving permission to conduct the background check. Continue.

Verified Volunteer Verification

Process

Sign Consent and Disclosure

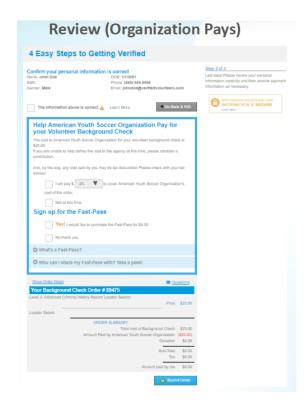


Everyone Plays" Ralanced Searce Open Registration | Positive Coaching | Good Sportsmanship | Player Development



Step 4 of screening process

- Review your personal information. Check "The Information Above is Correct" box or go back and edit.
- Provide payment information. Your options are:
 - The region pays for the volunteer. Do not enter any payment information. Click Submit Now.
 - The volunteer pays. Enter payment information and click Complete.



Typical verifications take 24-72 hours. After the screening is complete, you will be notified through an email. You can log in and see your report. You can access your profile and share the background check for one year.





Additional steps to become a coach

- Attend coach orientation.*
- Complete online courses in Safe Haven, Concussion, and Summary of the Laws. On the AYSOU tab, log in and go to the My Courses tab. You'll find all the courses there.
- Attend coach certification class.*

^{*}dates and times are posted on the website: www.kerrvillesoccer.org